

BIAS SHORT DURATION INCOME FUND - US \$ SEGREGATED PORTFOLIO

INVESTMENT POLICY

The objective of the **Short Duration Income** Segregated Portfolio (the "Fund") is to offer a convenient and efficient vehicle for investing in high quality money market and short duration income producing instruments denominated mainly in US dollars which offer liquidity, low risk, and attractive returns consistent with prudent investment management.

TO THE SHAREHOLDERS

We are pleased to present the Annual Report and Financial Statements of the Fund for the year ended December 31, 2022. The net asset value per shares of the Fund fell from \$117.62 as at December 31st 2021 to \$115.17 as at December 31st 2022 representing a total return after fees of -2.1% for the 2022 calendar year. The net asset value of the Fund increased over the year to \$14.4 million as at 31st December 2022 from \$12.9 million at the beginning of the year.

ANNUAL REVIEW

Treasury yields rose sharply in 2022 as the Federal Reserve and other major central banks aggressively raised interest rates to fight decades high inflation. The biggest rise in yields (and subsequent decline in bond prices) happened in the first three quarters of 2022. In Fourth Quarter 2022 market concern started to grow that the Fed's sharp rate hikes could potentially bring the economy into recession which resulted in a small decline in yields and bond prices rose. Despite the Fund's short duration of 1.5 years, the Fund was not immune from the brutal sell-off in the markets and the Fund posted a negative performance in 2022 but outperformed its benchmark due to holding only shorter-dated bonds which sold off less than longer-dated maturities.

OUTLOOK

As we begin 2023 we are pleased that the Fund is now able to take advantage of relatively better yields given the sharp increase in interest rates over the past two years. However, we keep duration relatively short as we expect a few smaller rate hikes by the Fed as inflation is elevated and above the Fed's target for long term price stability. Further, the yield curve is inverted, as such yields are higher on shorter-dated bonds than on longer-dated bonds. We expect to find opportunities to lengthen duration by adding longer-term bonds on signs the Fed is getting closer to the end of the interest rate hike cycle, but with no maturities exceeding five years.

Robert R. Pires, MBA, CFA

Chairman

BIAS Global Portfolios SPC

BIAS Short Duration Income Fund – US\$ Segregated Portfolio

May 9, 2022

SHORT DURATION INCOME FUND FACT SHEET

As at 31st December 2022

OBJECTIVE

The objective of the Fund is to offer a convenient and efficient vehicle for investing in high quality money market and short duration income producing instruments denominated primarily in US dollars which offer liquidity, low risk and attractive returns consistent with prudent investment management. There can be no assurances however, that such objectives will always be attained.

PROFILE

Δ Share Price/ NAV: \$115.17

Δ Net Assets: \$14.5M Λ Share Class: Class A

△ Fund Inception: 29 Dec 2006

Δ ISIN: KYG108811111

Δ Bloomberg: BIASSDA US

Δ Domicile: Cayman Islands

Δ Fiscal Year-End: 31 Dec

△ Subscription/Redemption: Weekly

△ Base Currency: USD

Δ Benchmark*: Bloomberg US

Treasury 1-3 YR

Δ Fund Administrator: Apex

Actual Growth of \$10,000

\$16,000

\$14,000

\$12,000 \$11,176.47 \$10,000

As at 31st December 2022. Actual growth of \$10,000 is for illustrative purposes only. Returns assume the reinvestment of distributions and do not reflect additional deposits or withdrawals. Results would be less favourable if withdrawals were included.

PERFORMANCE

Returns are annualised for periods longer than 1 year.

YTD	1 Year	3 Years	5 Years
-2.08%	-2.08%	-0.32%	0.50%

CALENDAR YEAR PERFORMANCE

2022	2021	2020	2019	2018
-2.08%	0.74%	1.92%	3.40%	0.10%

TOP 10 HOLDINGS

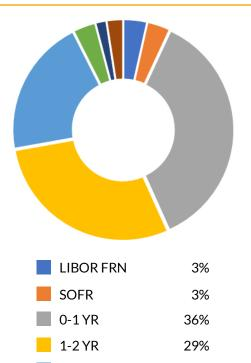
RISK PROFILE

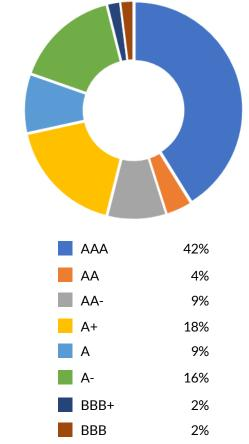
Holding	Weight
BURLINGTON NORTH SANTA FE 3% 2023	3.57%
WALMART INC. 3.40% 2023	3.56%
PFIZER INC. 3% 2023	3.56%
MITSUBISHI UFJ FIN GRP 3.761% 2023	3.55%
AZTRAZENECA PLC 3.5% 2023	3.55%
TOYOTA MOTOR CREDIT CORP. 3.45%	3.55%
SHELL INTERNATIONAL FIN. 3.5% 2023	3.54%
ABBOTT LABORATORIES 3.4% 2023	3.54%
MAGNA INTERNATIONAL INC 3.624% 2024	3.52%
US TREASURY N/B 3% 2024	3.50%

Very Low Risk

BOND STRATEGY ALLOCATION

CREDIT RATINGS





DISCLAIMER

Past performance is no guarantee of future results.

2-3 YR

3-4 YR

4-5 YR

CASH

You cannot invest directly in an index. Accordingly, performance results for investment indexes do not reflect the deduction of transaction and or custodial charges or the deduction of an investment management fee, the incurrence of which would have the effect of decreasing historical performance results.

20%

3%

2%

2%

BIAS GLOBAL PORTFOLIOS, SPC A Cayman Islands Exempted Company registered as a Segregated Portfolio Company Private Offering of Segregated Portfolio Shares. Listing on the Cayman Islands Stock Exchange. Listing Agent: Stuarts Walker Hersant Humphries, Kensington House, 69 Dr. Roy's Drive, P.O. Box 2510, Grand Cayman KY1-1104, Cayman Islands. Listing on the Bermuda Stock Exchange. Sponsored by: Ocorian Securities (Bermuda) Ltd Canon's Court, 22 Victoria Street, Hamilton Bermuda.



Robert Pires
Chief Investment Officer
MBA. CFA



Ingela Persson Senior Portfolio & Relationship Manager, BSc





www.bias.bm info@biasinvestors.com Bermuda: +1 (441) 292 4292 Cayman: +1 (345) 943 0003

Licensed to conduct Investment business by the Bermuda Monetary Authority. Licensed by the Cayman Islands Monetary Authority to conduct Investment business. Registered Advisor with the U.S. Securities and Exchange Commission. Registered on the Cayman Islands Stock Exchange (CSX).

Financial Statements and Independent Auditor's Report

December 31, 2022

CONTENTS

	Page
Independent Auditor's Report	1-3
Statement of Financial Position	4
Statement of Comprehensive Loss	5
Statement of Changes in Equity	6
Statement of Cash Flows	7
Notes to the Financial Statements	8-23



Mazars Limited P.O. Box 309 Grand Cayman, KY1-1104 Cayman Islands

Tel: +1.345.936.3967

INDEPENDENT AUDITOR'S REPORT

To the Board of Directors and Shareholders of: BIAS Global Portfolios, SPC – BIAS Short Duration Income Fund – US\$ Segregated Portfolio

Opinion

We have audited the financial statements of BIAS Global Portfolios, SPC – BIAS Short Duration Income Fund – US\$ Segregated Portfolio ("the Fund"), which comprise the statement of financial position as at December 31, 2022, and the statements of comprehensive loss, changes in equity and cash flows for the year then ended, and notes, comprising significant accounting policies and other explanatory information.

In our opinion, the accompanying financial statements present fairly, in all material respects, the financial position of the Fund as at December 31, 2022, and its financial performance and its cash flows for the year then ended in accordance with International Financial Reporting Standards ("IFRS").

Basis for Opinion

We conducted our audit in accordance with International Standards on Auditing ("ISAs"). Our responsibilities under those standards are further described in the "Auditor's Responsibilities for the Audit of the Financial Statements" section of our report. We are independent of the Fund in accordance with the International Ethics Standards Board of Accountants Code of Ethics for Professional Accountants ("IESBA Code") together with the ethical requirements that are relevant to our audit of the financial statements in the Cayman Islands, and we have fulfilled our other ethical responsibilities in accordance with these requirements and the IESBA Code. We believe that the audit evidence we have obtained is sufficient and appropriate to provide a basis for our opinion.

Key Audit Matters

Key audit matters are those matters that, in our professional judgement, were of most significance in our audit of the financial statements of the current period. These matters were addressed in the context of our audit of the financial statements as a whole, and in forming our opinion thereon, and we do not provide a separate opinion on these matters. The key audit matters identified for the audit of the Fund are as detailed on the following page:



INDEPENDENT AUDITOR'S REPORT (continued)

Existence and valuation of financial assets at fair value through profit or loss

Refer to the accounting policies and financial disclosures in the notes to the financial statements.

Description of the key audit matter	How the matter was addressed in our audit
The Fund's debt investment portfolio makes up 96% of total assets (by value) and is considered to be the key driver of the Fund's capital and revenue performance. We do not consider these investments to be at high risk of significant misstatement, or to be subject to a significant level of judgement, because they comprise liquid, quoted investments that are held by third party custodians. However, due to their materiality in the context of the financial statements as a whole, they are considered of most significance in the audit of the financial statements.	 valuation of the Fund's debt investment portfolio included, but were not limited to: Documenting the processes in place to record investment transactions and to value the portfolio; Agreeing the valuation of 100% of the debt investment portfolio to externally quoted prices; and Agreeing 100% of the debt investment portfolio to independently received third party confirmations.
	No material exceptions were noted as part of our testing.

Other Information

Management is responsible for the other information. The other information comprises the letter from the Chairman and fact sheet, but does not include the financial statements and our auditor's report thereon.

Our opinion on the financial statements does not cover the other information and we do not express any form of assurance conclusion thereon.

In connection with our audit of the financial statements, our responsibility is to read the other information and, in doing so, consider whether the other information is materially inconsistent with the financial statements or our knowledge obtained in the audit, or otherwise appears to be materially misstated. If, based on the work we have performed, we conclude that there is a material misstatement of this other information, we are required to report that fact. We have nothing to report in this regard.

Other Matter

The financial statements of the Fund for the year ended December 31, 2021, were audited by another auditor who expressed an unmodified opinion on those financial statements on June 15, 2022.

Responsibilities of Management and Those Charged with Governance for the Financial Statements

Management is responsible for the preparation and fair presentation of the financial statements in accordance with IFRS, and for such internal control as management determines is necessary to enable the preparation of financial statements that are free from material misstatement, whether due to fraud or error.

In preparing the financial statements, management is responsible for assessing the Fund's ability to continue as a going concern, disclosing, as applicable, matters related to going concern and using the going concern basis of accounting unless management either intends to liquidate the Fund or to cease operations, or has no realistic alternative but to do so.

Those charged with governance are responsible for overseeing the Fund's financial reporting process.



INDEPENDENT AUDITOR'S REPORT (continued)

Auditor's Responsibilities for the Audit of the Financial Statements

Our objectives are to obtain reasonable assurance about whether the financial statements as a whole are free from material misstatement, whether due to fraud or error, and to issue an Auditor's report that includes our opinion. Reasonable assurance is a high level of assurance, but is not a guarantee that an audit conducted in accordance with ISAs will always detect a material misstatement when it exists. Misstatements can arise from fraud or error and are considered material if, individually or in the aggregate, they could reasonably be expected to influence the economic decisions of users taken on the basis of these financial statements.

As part of an audit in accordance with ISAs, we exercise professional judgment and maintain professional skepticism throughout the audit. We also:

- Identify and assess the risks of material misstatement of the financial statements, whether due to fraud or error, design and perform audit procedures responsive to those risks, and obtain audit evidence that is sufficient and appropriate to provide a basis for our opinion. The risk of not detecting a material misstatement resulting from fraud is higher than for one resulting from error, as fraud may involve collusion, forgery, intentional omissions, misrepresentations, or the override of internal control.
- Obtain an understanding of internal control relevant to the audit in order to design audit procedures that are appropriate in the circumstances, but not for the purpose of expressing an opinion on the effectiveness of the Fund's internal control.
- Evaluate the appropriateness of accounting policies used and the reasonableness of accounting estimates and related disclosures made by management.
- Conclude on the appropriateness of management's use of the going concern basis of accounting and, based on the audit evidence obtained, whether a material uncertainty exists related to events or conditions that may cast significant doubt on the Fund's ability to continue as a going concern. If we conclude that a material uncertainty exists, we are required to draw attention in our Auditor's report to the related disclosures in the financial statements or, if such disclosures are inadequate, to modify our opinion. Our conclusions are based on the audit evidence obtained up to the date of our Auditor's report. However, future events or conditions may cause the Fund to cease to continue as a going concern.
- Evaluate the overall presentation, structure and content of the financial statements, including the disclosures, and whether the financial statements represent the underlying transactions and events in a manner that achieves fair presentation.

We communicate with those charged with governance regarding, among other matters, the planned scope and timing of the audit and significant audit findings, including any significant deficiencies in internal control that we identify during our audit.

We also provide those charged with governance with a statement that we have complied with relevant ethical requirements regarding independence, and communicate with them all relationships and other matters that may reasonably be thought to bear on our independence, and where applicable, related safeguards.

From the matters communicated with those charged with governance, we determine those matters that were of most significance in the audit of the financial statements of the current period and are therefore the key audit matters. We describe these matters in our Auditor's report unless law or regulation precludes public disclosure about the matter or when, in extremely rare circumstances, we determine that a matter should not be communicated in our report because the adverse consequences of doing so would reasonably be expected to outweigh the public interest benefits of such communication.

The engagement partner on the audit resulting in this independent auditor's report is Jeff Kelly.

Mazars Limited

Mazors Limited

Grand Cayman, Cayman Islands

May 11, 2023

Statement of Financial Position

December 31, 2022

(Expressed in United States dollars)

Asset	Note		<u>2022</u>		<u>2021</u>
Cash and cash equivalents Financial assets at fair value through profit or loss Interest receivable Other assets Subscriptions receivable	3, 6 5, 6, 10	\$	357,284 13,944,538 113,602 3,052 100,186	\$	421,450 12,448,254 72,613 766
Total assets		\$	14,518,662	\$	12,943,083
Equity Redeemable share capital Share premium Retained earnings	8	\$	1,259 11,229,752 3,266,490	\$	1,099 9,374,149 3,556,343
Total equity (net asset)		\$	14,497,501	\$	12,931,591
Liabilities Accounts payable and accrued expenses Redemptions payable Total liabilities	7	\$ 	9,146 12,015 21,161	\$ 	11,492
Total equity and liabilities		\$ —	14,518,662	- \$ <u>-</u>	12,943,083
Class A Shares outstanding	8, 12		125,883	_	109,945
Net asset value per share		\$	115.17	\$	117.62

See accompanying notes to the financial statements

Authorised for issue on behalf of the Board of Directors on May 11, 2023:

ROBERT R. PIRES

Director

RANKINE MCMILLAN

Rankins McMillan

Director

Statement of Comprehensive Loss

Year ended December 31, 2022 (Expressed in United States dollars)

	Note		<u>2022</u>		<u>2021</u>
Investment income		Ф	252.050	ф	1.40.122
Interest income	4	\$	253,958	\$	149,132
Miscellaneous income Net realised (loss)/gain on sale of financial assets at fair			-		123
value through profit or loss	5		(38,059)		7,925
Change in net unrealised loss for the year on financial	3		(30,037)		1,723
assets at fair value through profit or loss	5		(464,514)		(198,254)
Total investment loss for the year		\$	(248,615)	\$	(41,074)
Expenses					
Other general expenses			(19,083)		(25,899)
Custody and administration fees	7		(17,011)		(18,378)
Management fees	7		(3,944)		(10,977)
Directors' fees	7		(1,200)	_	(1,739)
Total expenses			(41,238)		(56,993)
Comprehensive loss for the year		\$	(289,853)	\$	(98,067)

See accompanying notes to the financial statements

Statement of Changes in Equity

Year ended December 31, 2022 Expressed in United States dollars)

		Redeemable	Share	Retained		Total
		Share Capital	Premium	Earnings		
Balance as at December 31, 2020	\$	1,325	12,052,940	3,654,410	\$	15,708,675
Total comprehensive income for the year	_					
Comprehensive loss for the year	_	-	-	(98,067)		(98,067)
Transactions with owners, recognised directly in equity Contributions and redemptions to shareholders						
Issue of Class A Shares		218	2,566,092	_		2,566,310
Redemption of share capital		(444)	(5,244,883)	_		(5,245,327)
Total transactions with owners	_	(226)	(2,678,791)	-		(2,679,017)
Balance as at December 31, 2021	\$	1,099	9,374,149	3,556,343	\$	12,931,591
Total comprehensive loss for the year Comprehensive loss for the year	=	-	-	(289,853)	_	(289,853)
Transactions with owners, recognised directly in equity Contributions and redemptions to shareholders	•					
Issue of Class A Shares		530	6,118,839	_		6,119,369
Redemption of share capital		(370)	(4,263,236)	_		(4,263,606)
Total transactions with owners	-	160	1,855,603	-		1,855,763
Balance as at December 31, 2022	\$	1,259	11,229,752	3,266,490	\$	14,497,501

See accompanying notes to the financial statements

Statement of Cash Flows

Year ended December 31, 2022 (Expressed in United States dollars)

		2022		2021
Cash flows from operating activities				
Comprehensive loss for the year	\$	(289,853)	\$	(98,067)
Adjustments to reconcile comprehensive loss to net cash (used in)/		,		, , ,
provided by operating activities:				
Amortisation and accretion of bond premiums and discounts		168,519		175,669
Purchase of investments		(6,493,855)		(3,714,655)
Proceeds from sale and maturity of investments		4,326,480		5,531,102
Net realised loss/(gain) on sale and maturity of financial assets				
at fair value through profit and loss		38,059		(7,925)
Change in net unrealised loss on sale and maturity of				
financial assets at fair value through profit and loss		464,514		198,254
Changes in operating assets and liabilities:				
Interest receivable		(40,989)		2,859
Other assets		(2,286)		(65)
Accounts payable and accrued expenses		(2,346)		(5,826)
Net cash (used in)/provided by operating activities		(1,831,757)		2,081,346
Cash flows from financing activities				
Proceeds from subscriptions of Class A Shares		5,604,305		2,395,147
Payments on redemptions of Class A Shares		(3,836,714)		(5,074,164)
Net cash provided by/(used in) financing activities		1,767,591		(2,679,017)
Net decrease in cash and cash equivalents		(64,166)		(597,671)
Cash and cash equivalents, beginning of year		421,450	_	1,019,121
Cash and cash equivalents, end of year	\$	357,284	\$	421,450
Complemental information				
Supplemental information Interest received	¢	212.060	¢	145 (16
	\$	212,969	\$ _	145,616
Transfers between shareholders		414,877	=	171,163

See accompanying notes to the financial statements

Notes to the Financial Statements

December 31, 2022 (Expressed in United States dollars)

1. Incorporation and principal activity

BIAS Global Portfolios, SPC (the "Company") was incorporated as a Cayman Islands exempted company and registered as a segregated portfolio company under the Companies Law of the Cayman Islands on July 11, 2006. The Company registered under the Mutual Funds Law of the Cayman Islands on November 21, 2006. The address of its registered office is Stuarts Corporate Services Ltd. P.O. Box 2510, Kensington House,69 Dr Roy's Drive, George Town, Grand Cayman KY1-1104, Cayman Islands.

The Company established BIAS Short Duration Income Fund – US\$ Segregated Portfolio (the "Fund"), a segregated portfolio, on December 15, 2006. The Fund commenced operations on December 29, 2006.

At December 31, 2022, the Company has three segregated portfolios, namely, the Fund, the BIAS Equities Fund – US\$ Segregated Portfolio and the BIAS Global Balanced Fund – US\$ Segregated Portfolio. Additional segregated portfolios may be established by the Company in the future at the sole discretion of the Board of Directors. As a matter of Cayman Islands law, the assets of one segregated portfolio will not be available to meet the liabilities of another. However, the Company is a single legal entity which may operate or have assets held on its behalf or be subject to claims in other jurisdictions which may not necessarily recognise such segregation.

The Fund's Class A Shares are listed on the Cayman Islands Stock Exchange and the Bermuda Stock Exchange.

The Fund is a segregated portfolio and a separate individually managed pool of assets constituting, in effect, a separate fund with its own investment objective. The assets, liabilities, and results of operations of the Company or other segregated portfolios are not included in these financial statements. BIAS Investors (Cayman) Ltd. (the "Investment Manager" and "Sub-custodian"), a related party through common directors, acts as the Fund's Investment Manager under the Investment Management Agreement. The Investment Manager has entered into an agreement to delegate its duties to Bermuda Investment Advisory Services Limited (the "Sub-Manager"). Comerica Bank (the "Custodians") act as the Fund's primary custodian, and Apex Fund Services (Cayman) Ltd. (the "Administrator") acts as the Fund's administrator.

Assets are identified as either general Company or Segregated Portfolio assets. Those attributable to a segregated portfolio comprise assets representing the total equity attributable to the segregated portfolio and other assets attributable to or held within that segregated portfolio. They are held separately from, and are not comingled with, assets of the other segregated portfolios noted above. The general assets of the Company comprise a cash balance of \$1, representing the amount received upon issuance of the Ordinary Shares (see Note 8). As at December 31, 2022 and 2021, the general assets are not presented separately on the statement of financial position due to immateriality. No income or expenses have been attributed to the general assets to date.

The objective of the Fund is to offer a vehicle for investing in high quality money market and short duration income producing instruments denominated in United States ("US") dollars, which offer liquidity, low risk and attractive returns consistent with prudent investment management.

Notes to the Financial Statements

December 31, 2022 (Expressed in United States dollars)

2. Significant accounting policies

The principal accounting policies applied in the preparation of the financial statements are set out below. The accounting policies have been applied consistently throughout the period and are consistent with prior year.

(a) Basis of preparation

These financial statements have been prepared in accordance with International Financial Reporting Standards ("IFRS").

The financial statements are presented in United States ("US") dollars, which is also the Fund's functional currency, and not the local currency of the Cayman Islands reflecting the fact that the Fund's Class A Shares are issued in US dollars, and assets and liabilities are denominated in US dollars.

The statement of financial position presents assets and liabilities in decreasing order of liquidity and do not distinguish between current and non-current items. All of the Fund's assets and liabilities are held for the purpose of being traded or are expected to be realised within one year.

These financial statements are prepared on a fair value basis for financial assets and liabilities held at fair value through profit or loss. Other financial assets and liabilities and non-financial assets and liabilities are stated at amortised cost or redemption amount which is considered to approximate fair value due to the short-term nature of these assets and liabilities.

Standards and amendments to existing standards effective January 1, 2022

A number of new standards and amendments to standards were effective for annual periods beginning after January 1, 2022 and have not been applied in preparing these financial statements. None of these had a material effect on the financial statements of the Fund.

New standards and amendments effective after January 1, 2023 and have not been early adopted

A number of new standards, amendments to standards and interpretations are not yet effective for the year ended December 31, 2022 and have not been applied in the preparation of these financial statements. Those which may be relevant to the financial statements of the Company are as follows:

(i) IAS 1 'Classification of Liabilities as Current or Non-Current'

The amendments, issued in January 2020, provide a more general approach to the classification of liabilities under IAS 1 based on the contractual arrangements in place at the reporting date. The amendments were originally effective for annual reporting periods beginning on or after January 1, 2022, however, the effective date has been delayed to January 1, 2024. Early application is permitted.

(ii) IAS 1 'Presentation of Financial Statements'

The amendments, issued in February 2021, are intended to help preparers in deciding which accounting policies to disclose in their financial statements. The amendments are effective for annual periods beginning on or after January 1, 2023. Early application is permitted.

(iii) IAS 8 'Accounting Policies, Changes in Accounting Estimates and Errors'

The amendments, issued in February 2021, introduce the definition of an accounting estimate and include other amendments to IAS 8 to help entities distinguish changes in accounting estimates from changes in accounting policies. The amendments are effective for annual periods beginning on or after January 1, 2023 and changes in accounting policies and changes in accounting estimates that occur on or after the start of that period. Early application is permitted.

Management is currently assessing the impact of the adoption of the above standards and amendments on the financial statements of the Fund.

Notes to the Financial Statements (continued)

December 31, 2022 (Expressed in United States dollars)

2. Significant accounting policies (continued)

(b) Investment income and expense

Dividend income is recorded on the ex-dividend date and is reported gross of withholding tax, and the corresponding withholding tax is recognised as a tax expense. Bank interest income and expense is accounted for on the accrual basis.

Interest income from financial assets at fair value through profit or loss is recognised in profit or loss, using the effective interest method.

The effective interest rate is the rate that exactly discounts the estimated future cash receipts through the expected life of the financial instrument (or, when appropriate, a shorter period) to the carrying amount of the financial instrument. When calculating the effective interest rate, the Fund estimates future cash flows considering all contractual terms of the financial instrument, but not future credit losses. Interest received or receivable is recognised in profit or loss as interest income.

(c) Financial assets and liabilities

(i) Classification

The Fund classifies its investments based on both the Fund's business model for managing those financial assets and the contractual cash flow characteristics of the financial assets. The portfolio of financial assets is managed and performance is evaluated on a fair value basis. The Fund is primarily focused on fair value information and uses that information to assess the assets' performance and to make decisions. The Fund has not taken the option to irrevocably designate any equity securities as fair value through other comprehensive income. The contractual cash flows of the Fund's debt securities are solely principal and interest, however, these securities are neither held for the purpose of collecting contractual cash flows nor held both for collecting contractual cash flows and for sale. The collection of contractual cash flows is only incidental to achieving the Fund's business model's objective. Consequently, all investments are measured at fair value through profit or loss and are held for trading. As such, the Fund classifies all of its investment portfolio as financial assets as fair value through profit or loss and are held for trading. The Fund's policy requires the Investment Manager and the Board of Directors to evaluate the information about these financial assets and liabilities on a fair value basis together with other related financial information.

Financial assets and liabilities that are not at fair value through profit or loss are recognised initially at fair value and subsequently measured at amortised cost, and include interest receivable, other assets, subscriptions receivable, accounts payable and accrued expenses and redemptions payable.

(ii) Recognition/derecognition

Purchases and sales of investments are initially recognised on the trade date – the date on which the Fund commits to purchase or sell the investment. Other financial assets and liabilities are recognised on the date the Fund becomes a party to the contractual provisions of the instrument.

Investments and other financial assets are derecognised when the rights to receive cash flows from the investments have expired or the Fund has transferred all risks and rewards of ownership. The Fund derecognises a financial liability when its contractual obligations are discharged, cancelled or expired.

Subsequent to initial recognition, all financial assets and financial liabilities at fair value through profit or loss are measured at fair value. Gains and losses arising from changes in the fair value of the 'financial assets at fair value through profit or loss' category is included in the statement of comprehensive loss in the period in which they arise within net realised gain/loss on sale of financial assets at fair value through profit or loss. Movements in unrealised gains and losses on financial assets are recognised in the statement of comprehensive loss within change in net unrealised gain/loss on financial assets at fair value through profit or loss.

Notes to the Financial Statements (continued)

December 31, 2022 (Expressed in United States dollars)

2. Significant accounting policies (continued)

(c) Financial assets and liabilities (continued)

(iii) Measurement

Financial assets and liabilities at fair value through profit or loss are initially recognised at fair value, with transaction costs recognised in profit or loss. 'Fair value' is the price that would be received to sell an asset or paid to transfer a liability in an orderly transaction between market participants at the measurement date in the principal or, in its absence, the most advantageous market to which the Fund has access at that date.

(iv) Fair value measurement principles

The Fund's investments are valued on Friday of each week and at each month-end (the "Valuation Date"). In accordance with IFRS 13, for those financial assets and liabilities, at fair value through profit and loss, which have a quoted price in an active market, the Fund uses the last traded price in cases where the last traded price falls within the bid-ask spread. Where the last traded price falls outside the bid-ask spread, the bid price is used for long securities and the ask price for securities held short. There were no listed financial equity instruments for which quotations were not readily available in active markets on a recognised public stock exchange during any of the periods presented.

The fair value of fixed income securities is estimated using market price quotations (where observable).

(v) Identification and measurement of impairment

A financial asset not classified at fair value through profit or loss is assessed at each reporting date to determine whether there is objective evidence of impairment. A financial asset is impaired if there is objective evidence of impairment as a result of one or more events that occurred after the initial recognition of the asset, and that loss event had an impact on the estimated future cash flows of that asset that can be estimated reliably.

Impairment losses on assets carried at amortised cost are measured as the difference between the carrying amount of the financial asset and the present value of estimated future cash flows discounted at the asset's original effective interest rate. Impairment losses are recognised in the statement of comprehensive loss when incurred. Interest on impaired assets continues to be recognised. When a subsequent event causes the amount of impairment loss to decrease, the decrease in impairment loss is reversed through the statement of comprehensive loss. There are no impairments for the years ended December 31, 2022 and 2021.

(vi) Offsetting

Financial assets and financial liabilities are offset and the net amount is presented in the statement of financial position when, and only when, the Fund has a legal right to offset the amounts and it intends either to settle on a net basis or to realise the asset and settle the liability simultaneously. Income and expenses are presented on a net basis for gains and losses from financial instruments at fair through profit or loss and foreign exchange gains and losses. There is no offsetting in the statements of financial position at December 31, 2022 and 2021.

(d) Operating expenses

The Fund is responsible for all normal operating expenses including audit fees, stamp and other duties and charges incurred on the acquisition and realisation of investments. All expenses are recognised in the statement of comprehensive loss on the accruals basis.

(e) Cash and cash equivalents

Cash and cash equivalents include cash at bank, money market investments, and balances held with the investment broker with maturities of three months or less from the acquisition date that are subject to an insignificant risk of change in their fair value. Money market funds are valued at the net asset value as provided by the managers of the underlying funds.

Notes to the Financial Statements (continued)

December 31, 2022 (Expressed in United States dollars)

2. Significant accounting policies (continued)

(f) Share capital

The Fund classifies financial instruments issued as financial liabilities or equity instruments in accordance with the substance of the contractual terms of the instruments.

Ordinary Shares are classified as share capital of the Company. The Class A Shares are the most subordinate class of financial instruments in the Fund. The Class A Shares provide investors with the right to require redemption for cash at a value proportionate to the investor's share in the Fund's net assets at each weekly redemption date and also in the event of the Fund's liquidation.

A puttable financial instrument that includes a contractual obligation for the Fund to repurchase or redeem that instrument for cash or another financial asset is classified as equity, if it meets all of the following conditions:

- it entitles the holder to a pro rata share of the Fund's net assets in the event of the Fund's liquidation;
- it is in the class of instruments that is subordinate to all other classes of instruments;
- all financial instruments in the class of instruments that is subordinate to all other classes of instruments have identical features:
- apart from the contractual obligation for the Fund to repurchase or redeem the instrument for cash or another financial asset, the instrument does not include any other features that would require classification as a liability; and
- the total expected cash flows attributable to the instrument over its life are based substantially on the profit or loss, the change in the recognised net assets or the change in the fair value of the recognised and unrecognised net assets of the Fund over the life of the instrument.

The Fund's Class A Shares meet these conditions and are classified as equity.

When Class A Shares recognised as equity are redeemed, the par value of the shares is presented as a deduction from redeemable share capital. Any premium or discount to par value is recognised as an adjustment to share premium, or if insufficient, to retained earnings. Redemptions payable are classified as financial liabilities and are measured at the present value of the redemption amounts.

(g) Foreign currency

Assets and liabilities denominated in currencies other than US dollars are translated at exchange rates prevailing at the year-end date. Transactions in other currencies during the year are translated to US dollars at the rate prevailing at the date of the transaction. The resulting profits or losses are disclosed in the statement of comprehensive loss.

Foreign currency differences arising on retranslation are recognised in profit or loss as net foreign exchange loss, except for those arising on financial instruments at fair value through profit or loss, which are recognised as a component of net realised (loss) gain on sale of financial assets at fair value through profit or loss or change in net unrealised gain (loss) on financial assets at fair value through profit or loss.

(h) Use of estimates and judgments

The preparation of the financial statements in conformity with IFRS requires management to make judgments, estimates and assumptions that affect the application of accounting policies and the reported amounts of assets, liabilities, income and expenses. Actual results may differ from these estimates. Estimates and underlying assumptions are reviewed on an ongoing basis. Revisions to accounting estimates are recognised in the period in which the estimates are revised and in any future periods affected. Management does not believe that the estimates and assumptions have a significant risk of causing material adjustment to the carrying amounts of assets and liabilities within the next financial year.

Notes to the Financial Statements (continued)

December 31, 2022 (Expressed in United States dollars)

3.	Cash and cash equivalents			
			<u>2022</u>	<u>2021</u>
	Money market funds held at broker Total	\$ \$	357,284 357,284	\$ 421,450 421,450
4.	Interest income			
			<u>2022</u>	<u>2021</u>
	Interest income on financial assets carried at amortised cost: Cash and cash equivalents	\$	7,318	\$ 5,091
	Interest income on financial assets designated at fair value through profit and loss			
	Debt securities	\$	246,640	\$ 142,724

5. Financial assets and liabilities at fair value through profit or loss

The following tables summarise financial assets and liabilities classified at fair value through profit or loss as at December 31, 2022 and 2021, and the related changes as presented in the statement of financial position and comprehensive loss:

<u>2022</u>		Cost	Fair Value
Financial assets held for trading			
Government bonds	\$	6,108,015	\$ 5,797,656
Corporate bonds	_	8,359,853	8,146,882
Total	\$ _	14,467,868	\$ 13,944,538
<u>2021</u>		<u>Cost</u>	<u>Fair Value</u>
Financial assets held for trading			
Government bonds	\$	3,393,821	\$ 3,358,594
Corporate bonds	_	9,113,249	9,089,660
Total	\$ _	12,507,070	\$ 12,448,254
		<u>2022</u>	<u>2021</u>
Net realised (loss)/gain on sale of financial assets at fair value through profit or loss:			
Corporate and government bonds	\$	(38,059)	\$ 7,925

Notes to the Financial Statements (continued)

December 31, 2022 (Expressed in United States dollars)

5.	Financial assets and liabilities at fair value through profit of	r loss (conti	nued)	
		•	2022	<u>2021</u>
	Change in net unrealised (loss)/gain on financial assets			
	at fair value through profit or loss:			
	Government bonds	\$	(275,132)	\$ (102,507)
	Corporate bonds		(189,382)	 (95,747)
	Total	\$	(464,514)	\$ (198,254)


The net realised (loss)/gain on sale of financial assets and liabilities at fair value through profit or loss represents the difference between the acquisition price, or the carrying amount of a financial instrument and its sale/settlement price. The change in net unrealised loss on financial assets at fair value through profit or loss represents the difference between the acquisition price, or carrying amount of the respective financial instrument at the beginning of the period, and its carrying amount at the end of the period.

6. Fair value of financial instruments

The Fund measures fair values using the following fair value hierarchy that reflects the significance of the inputs used in measuring fair value:

- Level 1: Inputs are unadjusted quoted market prices in active markets for identical assets or liabilities that the Fund has the ability to access at the valuation date. An active market for the asset or liability is a market in which transactions for the asset or liability occur with sufficient frequency and volume to provide pricing information on an ongoing basis.
- Level 2: Inputs other than quoted prices included within Level 1 that are observable for the asset or liability, either directly or indirectly. Fair value is determined through the use of models or other valuation methodologies. Level 2 inputs include the following:
 - a) Quoted prices for similar assets or liabilities in active markets.
 - b) Quoted prices for identical or similar assets or liabilities in markets that are not active, that is, markets in which there are few transactions for the asset or liability, the prices are not current, or price quotations vary substantially either over time or among market makers, or in which little information is released publicly.
 - c) Inputs other than quoted prices that are observable for the asset or liability (e.g. interest rate and yield curves observable at commonly quoted intervals, volatilities, prepayment speeds, loss severities, credit risks and default rates).
 - d) Inputs that are derived principally from or corroborated by observable market data by correlation or other means.
- Level 3: Inputs are unobservable for the asset or liability. Unobservable inputs reflect the Fund's own assumptions about how market participants would be expected to value the asset or liability. Unobservable inputs are developed based on the best information available in the circumstances, other than market data obtained from sources independent of the Fund and might include the Fund's own data.

An investment is always categorised as Level 1, 2 or 3 in its entirety. In certain cases, the fair value measurement for an investment may use a number of different inputs that fall into different levels of the fair value hierarchy. In such cases, an investment's level within the fair value hierarchy is based on the lowest level of input that is significant to the fair value measurement. The assessment of the significance of a particular input to the fair value measurement requires judgment and is specific to the investment.



Notes to the Financial Statements (continued)

December 31, 2022 (Expressed in United States dollars)

6. Fair value of financial instruments (continued)

The following table analyses, under the fair value hierarchy, the Fund's financial assets and liabilities measured at fair value at December 31, 2022 and 2021:

2022 Financial Assets	Level 1		Level 2		Level 3		<u>Total</u>
Money market funds	\$ 357,284	\$	-	\$	-	\$	357,284
Government bonds: United States	5,797,656	\$			_	\$	5,797,656
Total government bond	5,797,656	Ψ	<u> </u>		<u>-</u>	Ψ	5,797,656
Corporate bonds:							
United States	-		6,914,560		-		6,914,560
Canada	-		490,156		-		490,156
United Kingdom	=		495,000		-		495,000
China			247,166				247,166
Total corporate bonds			8,146,882				8,146,882
Total	\$ 6,154,940	\$	8,146,882	\$		\$	14,301,822
<u>2021</u>	Level 1		Level 2		Level 3		<u>Total</u>
Financial Assets							
Money market funds	\$ 421,450	\$	-	\$	-	\$	421,450
Government bonds:							
United States			3,358,594				3,358,594
Total government bond			3,358,594	<u>-</u> 1			3,358,594
Corporate bonds:							
United States	=		5,497,716		-		5,497,716
Canada	-		509,734		-		509,734
United Kingdom	-		771,249		-		771,249
Japan	-		520,344		-		520,344
Finland	-		256,231		-		256,231
Australia	-		250,000		-		250,000
Norway	-		254,343		-		254,343
Netherlands	-		774,157		-		774,157
China			255,886				255,886
Total corporate bonds			9,089,660				9,089,660
Total	\$ 421,450	\$	12,448,254	\$		\$	12,869,704

There were no transfers between Levels 1, 2 and 3 during the years ended December 31, 2022 and 2021.

Notes to the Financial Statements (continued)

December 31, 2022 (Expressed in United States dollars)

6. Fair value of financial instruments (continued)

The following table analyses within the fair value hierarchy the Fund's assets and liabilities (by class) not classified as at fair value through profit or loss at December 31, 2022 and 2021 but for which fair value is disclosed.

<u>2022</u>	Level 1		Level 2		Level 3		<u>Total</u>
Assets							
Interest receivable	\$ -	\$	113,602	\$	-	\$	113,602
Other assets	-		3,052		-		3,052
Subscriptions receivable	-		100,186		-		100,186
Total	\$	\$	216,840	\$		\$	216,840
Liabilities							
Accounts payable and							
accrued expenses	\$ -	\$	9,146	\$	_	\$	9,146
Redemptions payable	-	-	12,015	•	-	•	12,015
Total	\$	\$	21,161	\$	-	\$	21,161
<u>2021</u>	<u>Level 1</u>		<u>Level 2</u>		<u>Level 3</u>		<u>Total</u>
Assets							
Interest receivable	\$ -	\$	72,613	\$	-	\$	72,613
Other assets	-	•	766	•	_	•	766
Total	\$	\$	73,379	\$	-	\$	73,379
I inkiliting							
Liabilities							
Accounts payable and	¢ -	\$	11 402	\$	_	\$	11 402
accrued expenses Total	\$ \$ -	- \$ - \$	11,492	\$ \$		Φ.	11,492
1 01.81	a	a	11,492	Э	-	Э	11,492

The assets and liabilities in the table above are carried at amortised cost; their carrying values are a reasonable approximation of fair value, due to their short term nature.

Interest and other income receivable and other assets classified in Level 2 are other obligations due to the Fund. Accounts payable and accrued expenses and redemptions payable represent the contractual amounts and obligations due by the Fund for settlement of trades and expenses.

Notes to the Financial Statements (continued)

December 31, 2022 (Expressed in United States dollars)

7. Fees and expenses

Management fees

The Investment Manager of the Fund is responsible for the day-to-day operations of the Fund, including managing the investment portfolio, providing investment analysis and making decisions relating to the investment of assets of the Fund. The Fund is responsible for the payment of a management fee to the Investment Manager for its services to the Fund equal to 0.00% per annum of the Net Asset Value ("NAV") of the Fund from January 1, 2022 to September 30, 2022 and 0.10% per annum of the NAV of the Fund from October 1, 2022 to December 31, 2022 (2021: 0.20% per annum of the NAV of the Fund from January 1, 2021 to March 30, 2021, 0.10% per annum of the NAV of the Fund from March 31, 2021 to June 30, 2021, and 0.00% per annum of the NAV of the Fund from July 1, 2021 to December 31, 2021), calculated weekly and payable monthly in arrears. During the year ended December 31, 2022, management fees totalled \$3,944 (2021: \$10,977). As at December 31, 2022, management fees payable totalled \$1,541 (2021: \$Nil) and were included within accounts payable and accrued expenses on the statement of financial position. The Investment Manager compensates the Sub-Manager for performing its delegated duties.

Administration fees

The Administrator is entitled to receive fees amounting to 0.10% per annum based on the weekly NAV of the Fund, and subject to an annual minimum fee as per the agreement. The administration fee is calculated weekly and is payable monthly in arrears. Administration fees for the year ended December 31, 2022, totalled \$17,011 (2021: \$16,200). As at December 31, 2022, administrator fees payable totalled \$1,443 (2021: \$1,293) and were included within accounts payable and accrued expenses on the statement of financial position.

The Administrator and the Investment Manager are reimbursed by the Fund for other fees and expenses that are identifiable with the Fund.

Directors' fees

Each Director who is not an officer or employee of the Investment Manager or Sub-Manager receives a flat annual fee for serving in such capacity. The fee will be in accordance with reasonable and customary Directors' fees. The Directors are entitled to reimbursement from the Fund for all reasonable out-of-pocket expenses incurred by them on behalf of the Fund.

8. Share capital

The Company has an authorised share capital as at December 31, 2022 and 2021, of \$50,001 divided into 100 Ordinary Shares of \$0.01 par value each and 5,000,000 non-voting, Redeemable Participating Shares of \$0.01 par value each divided upon issue into Classes for each of the segregated portfolio funds. The Ordinary Shares of the Company are owned by the Investment Manager and are the only shares of the Company with voting rights. The Company has authorised the issuance of up to 1,000,000 Class A Shares in the Fund.

The issued share capital of the Company and Fund is as follows:

	2022		202	[
		Par Value				
	Number	(US\$)	Number	(US\$)		
Issued and fully paid:						
Company						
Ordinary Shares	100	1	100	1		
Fund						
Class A Shares						
Balance at beginning of year	109,945	1,099	132,567	1,325		
Issued during the year	52,905	530	21,731	218		
Redeemed during the year	(36,967)	(370)	(44,353)	(444)		
Balance at end of year	125,883	1,259	109,945	1,099		

Notes to the Financial Statements (continued)

December 31, 2022 (Expressed in United States dollars)

8. Share capital (continued)

Each Class A Share represents a beneficial interest in the Fund ranking equally in all distributions when and as declared payable. An unlimited number of the Fund's shares may be issued which are redeemable each Monday and at such other times as the Directors may determine in their discretion at the shareholders' option at the then current NAV per share, in accordance with the terms of the Information Memorandum.

Notwithstanding the redeemable shareholders' rights to redemptions above, the Fund has the right, as set out in its Information Memorandum, to impose a redemption gate limit of 5% of the Class A Shares of the Fund or \$100,000 in any redemption period in order to manage redemption levels and maintain the strength of the Fund's capital base.

The holders of the Ordinary Shares have a right to receive notice of, attend and vote as members at any general meeting of the Company. The Ordinary Shares are not entitled to dividends nor do they participate in the profits of neither the Company nor the Fund. On a liquidation of the Company, the general assets of the Company, being the assets of the Company which are not assets of the Segregated Portfolios, shall be available for distribution to the holders of the Ordinary Shares pro rata according to the number of Ordinary Shares held by them. The Ordinary Shares are held by the Investment Manager.

The holders of the Class A Shares are not entitled to receive notice of, attend and vote as members at any general meeting of the Company. Holders of the Class A Shares are entitled to receive dividends and participate in the profits of the Fund. On a liquidation of the Fund, the holders of the Class A Shares have a right to participate in the surplus assets of the Fund after the payment of all creditors.

9. Income taxes

The Cayman Islands at present impose no taxes on profit, income, capital gains or appreciation in value of the Fund. In the event that such taxes are levied, the Fund has received an undertaking from the Governor-in-Cabinet of Cayman Islands exempting it from all such taxes until July 25, 2026. As such, no provision for such taxes is included in the accompanying financial statements.

The Fund may, however, be subject to foreign withholding tax and capital gains tax in certain jurisdictions in respect of income derived from its investments.

10. Financial instruments and associated risks

The Fund is exposed to a variety of financial risks in pursuing its stated investment objective and policy. These risks are defined in IFRS 7 as including market risk (which in turn includes price, interest rate and currency risk), liquidity risk and credit risk. The Fund takes exposure to certain of these risks to generate investment returns on its portfolio, although these risks can also potentially result in a reduction in the Fund's net assets. The Investment Manager will use its best endeavours to minimise the potential adverse effects of these risks on the Fund's performance where it can do so while still managing the investments of the Fund in a way that is consistent with the Fund's investment objective and policy.

Notes to the Financial Statements (continued)

December 31, 2022 (Expressed in United States dollars)

10. Financial instruments and associated risks (continued)

The risks, and the measures adopted by the Fund for managing these risks, are detailed below.

(a) Price risk

Market price risk is defined as the risk that the fair value of a financial instrument or its future cash flows will fluctuate because of changes in market prices such as interest rates, foreign exchange rates, equity prices and credit spreads.

The Fund's financial assets at fair value through profit or loss consist of fixed income securities, the values of which are determined by market forces and there is accordingly a risk that market prices can change in a way that is adverse to the Fund's performance. An increase or decrease of 100 basis points in the prices of fixed income securities, with all other variables remaining constant, as at the reporting date would have increased or decreased net assets by \$139,445 (2021: \$124,483).

In accordance with the Fund's policy, the Investment Manager monitors the Fund's positions on a daily basis and reports regularly to the Directors. The Directors then review the information on the Fund's overall market exposures provided by the Investment Manager at its periodic meetings.

As at December 31, 2022 and 2021, the overall market exposures and concentration of risk are limited to the amounts presented in the statement of financial position.

(b) Interest rate risk

Interest rate risk is the risk that the fair value of future cash flows of a financial instrument will fluctuate because of changes in market interest rates.

The Fund's cash and cash equivalents and certain financial assets at fair value through profit or loss are interest bearing instruments. The Fund's other financial assets and liabilities are non-interest bearing.

The Fund's exposure to interest rate risk is detailed in the table below:

<u>2022</u>	Interest bearing	Non-Interest bearing	<u>Total</u>
Cash and cash equivalents	\$ 357,284	\$ -	\$ 357,284
Financial assets at fair value through profit or loss	13,944,538	-	13,944,538
Interest receivable	-	113,602	113,602
Other assets	-	3,052	3,052
Subscriptions receivable	-	100,186	100,186
Accounts payable and accrued expenses	-	(9,146)	(9,146)
Redemptions payable	 _	(12,015)	(12,015)
	\$ 14,301,822	\$ 195,679	\$ 14,497,501

Notes to the Financial Statements (continued)

December 31, 2022 (Expressed in United States dollars)

10. Financial instruments and associated risks (continued)

(b) Interest rate risk (continued)

<u>2021</u>		Interest bearing	Non-Interest bearing	<u>Total</u>
Cash and cash equivalents	\$	421,450	\$ -	\$ 421,450
Financial assets at fair value through profit or loss		12,448,254	-	12,448,254
Interest receivable		-	72,613	72,613
Other assets		-	766	766
Accounts payable and accrued expenses	_		(11,492)	(11,492)
Total	\$ _	12,869,704	\$ 61,887	\$ 12,931,591

Should the interest bearing assets and liabilities as at December 31, 2022 be held for a period of 12 months, an increase or decrease of 100 basis points in interest rates, with all other variables remaining constant, would have increased or decreased net assets by \$143,018 (2021: \$128,697).

A summary of the Fund's fixed income holdings analysed by maturity date is as follows:

<u>2022</u>	<u>0-3 months</u>	<u>3-12 months</u>		<u>1 year +</u>		<u>Total</u>
Government bonds Corporate bonds	\$ 1,246,538	245,859 3,960,362		5,551,797 2,939,982		5,797,656 8,146,882
Total	\$ 1,246,538	4,206,221	·	8,491,779	-	13,944,538
<u>2021</u>	0-3 months	<u>3-12 months</u>		<u>1 year +</u>		<u>Total</u>
Government bonds Corporate bonds	\$ 1,000,645	\$ 1,259,139	\$	3,358,594 6,829,876	\$	3,358,594 9,089,660
Total	\$ 1,000,645	\$ 1,259,139	\$	10,188,470	\$_	12,448,254

(c) Currency risk

Currency risk is the risk that the fair value or future cash flows of a financial instrument will fluctuate due to changes in foreign exchange rates.

The Fund invests in financial instruments and enters into transactions that are denominated in currencies other than its functional currency. The Fund is therefore exposed to currency risk, as the value of the securities denominated in other currencies will fluctuate due to changes in exchange rates.

The Fund's Investment Manager and the Sub-Manager meet on a bi-weekly basis in order to manage all relevant risks to the Fund's investments, including currency risk. The Fund has no exposure to foreign currency or securities denominated in foreign currencies at December 31, 2022.

Notes to the Financial Statements (continued)

December 31, 2022 (Expressed in United States dollars)

10. Financial instruments and associated risks (continued)

(d) Other price risk

The Investment Manager reviews the credit concentration of debt securities held based on counterparties and industries (and geographic location as discussed in Note 6).

As at the reporting date, the Fund's debt securities exposures were concentrated in the following industries.

Investments in debt securities by industry	Year Ended December 31					
	2022		2021			
		%		%		
Communications	247,166	1.8	255,886	2.1		
Consumer, Cyclical	1,481,078	10.6	1,559,124	12.5		
Consumer, Non-cyclical	1,484,257	10.6	1,301,565	10.5		
Energy	249,769	1.8	1,028,570	8.3		
Financial	2,223,260	16.0	2,392,622	19.2		
Government	5,797,656	41.6	3,358,594	27.0		
Utilities	250,048	1.8	-	-		
Industrial	1,717,130	12.3	1,539,474	12.4		
Technology	494,174	3.5	1,012,419	8.0		
	13,944,538	100.0	12,448,254	100.0		

For the year ended December 31, 2022 and 2021, the Fund held no debt securities whose fair value was greater than 5% of Net Asset Value.

(e) Liquidity risk

Liquidity risk is the risk that the Fund will encounter difficulty in meeting obligations associated with financial liabilities that are settled by delivering cash or another financial asset.

As at December 31, 2022 and 2021, the Fund's financial assets are greater than the financial liabilities and assets held are liquid in nature. All liabilities are expected to mature within twelve months of the reporting date. As such, the Fund's management does not anticipate any material losses as a result of liquidity risk.

Notes to the Financial Statements (continued)

December 31, 2022 (Expressed in United States dollars)

10. Financial instruments and associated risks (continued)

e) Liquidity risk (continued)

<u>2022</u>		Less than One month		One to three months		<u>Total</u>
Accounts payable and accrued expenses Redemptions payable	\$	4,898 12,015		4,248		9,146 12,015
Total liabilities	\$	16,913		4,248	;	21,161
<u>2021</u>		Less than One month		One to three months		<u>Total</u>
Accounts payable and accrued expenses Total liabilities	\$ \$	4,525 4,525	\$ \$	6,967 6,967	\$ \$	11,492 11,492

As described in Note 8 to the financial statements, the Fund's Class A shares are redeemable at the shareholder's option on a weekly basis, and therefore the Fund is potentially exposed to weekly redemptions by its shareholders.

(f) Credit risk

Credit risk is defined as the risk that a counterparty to a financial instrument will cause a financial loss to the Fund by failing to discharge an obligation or commitment that it has entered into with the Fund.

The majority of the Fund's financial assets are held with Comerica Bank, which is rated "A3" (2021: "A3") based on rating agency Moody's ratings. Management regularly monitors the institution's credit risk and does not anticipate any significant losses from this concentration. Furthermore, the Fund only invests in investment grade fixed-income securities.

The Fund's maximum credit risk exposure at the reporting date is \$14,518,662 (2021: \$12,943,083) which is the sum of the assets reported in the statement of financial position.

The Investment Manager monitors the credit rating of debt securities on a continuous basis and actively reviews its investments to achieve profitable results.

(g) Regulatory environment risk

A changing regulatory environment, including, but not limited to, changes in relevant tax laws, securities laws, bankruptcy laws or accounting standards, may make the business of the Fund less profitable or unprofitable. The ability of the Fund to carry on business from the Cayman Islands or as a Cayman Islands Fund will depend upon its initial and continuing compliance with the relevant provisions of Cayman Islands law and, in particular, the Mutual Funds Law. Management regularly monitors the institution's regulatory environment risk and does not anticipate any significant changes relevant to the Fund.

(h) Dependence on the Investment Manager risk

The Investment Manager is responsible for investing the assets of the Fund. The success of the Fund depends upon the ability of the Investment Manager to develop and implement investment strategies that achieve the Fund's investment objectives.

Notes to the Financial Statements (continued)

December 31, 2022 (Expressed in United States dollars)

11. Capital risk management

At December 31, 2022, the Fund had \$14,479,501 (2021: \$12,931,591) of redeemable share capital classified as equity. The capital of the Fund is represented by the net assets of the Fund. The amount of net assets can change significantly on a weekly basis as the Fund is subject to weekly subscriptions and redemptions at the discretion of the Directors. The Fund's objective when managing capital is to safeguard the Fund's ability to continue as a going concern in order to provide returns for holders of Class A Shares and benefits for other stakeholders and to maintain a strong capital base to support the development of the investment activities of the Fund. The Fund's policies with respect to managing its capital risk are discussed in Note 8 above. There were no changes in the policies and procedures during the year with respect to the Fund's approach to its redeemable share capital management.

The Directors and Investment Manager monitor capital on the basis of the value of net assets of the Fund.

The Fund is not subject to externally imposed capital requirements.

12. Related party transactions

As of December 31, 2022 and December 31, 2021, the Directors of the Fund held no Class A Shares in the Fund. As of December 31, 2022, persons or entities related to the Directors, the Investment Manager, or the Sub-Manager held 17.61% (2021: 22.65%) of the Class A Shares in the Fund.

BIAS Investor (Cayman) Ltd. earns trade commission revenue based on trades executed within the Fund's normal course of business. For the year ended December 31, 2022, the total trade commissions earned amounted to \$12,625 (2021: \$7,200). Commissions are calculated by BIAS Investor (Cayman) Ltd. based on gross trade amount and security type.

Management fees, commission fees and Directors fees are considered related party transactions and are discussed in Note 7 above.

BIAS Investor (Cayman) Ltd. and the Sub-Manager are related to the Fund by virtue of common control.

13. Subsequent events

From January 1, 2023 through May 11, 2023, the Fund received subscriptions of \$1,430,515 and paid redemptions of \$515,438.

Apart from the above, there have been no material events that will impact the values as presented in this financial statement.